

EL-SL68



The manufacturer reserves all rights to make changes in the materials and components used in tis products. All data is subject to change without prior notice. The tolerance for all the given data is 10%.

Product Description:

- *ELUX* luminaire is the ideal solution that fulfils requirements of functional street lighting and residential areas, which working with outstanding heat dissipation and compact system. Equipped with high-quality electrical components, long lifetime is assured. Tool-free design and disconnector device, enables easy, safe and minimal cost for maintenance. Efficient system also to reduce energy consumption and to create a more attractive urban living environment and visual comforts for public and residential areas.
- With patented housing design and range of optics, Elux series luminaire is also a perfect choice for project oriented usage.

Features:

- Patented Ribbon-Free housing[™] technology
- Excellent thermal management
- Outstanding self-cleaning capability
- Patented optics for increased application efficiency
- Tool-free maintenance

Application:

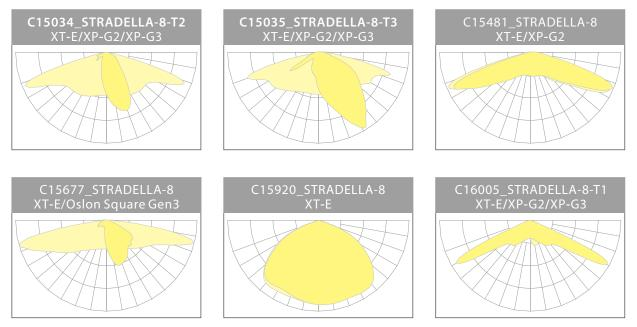
- Highway roads
- Streets
- Parking lots
- Residential areas

Specifications:

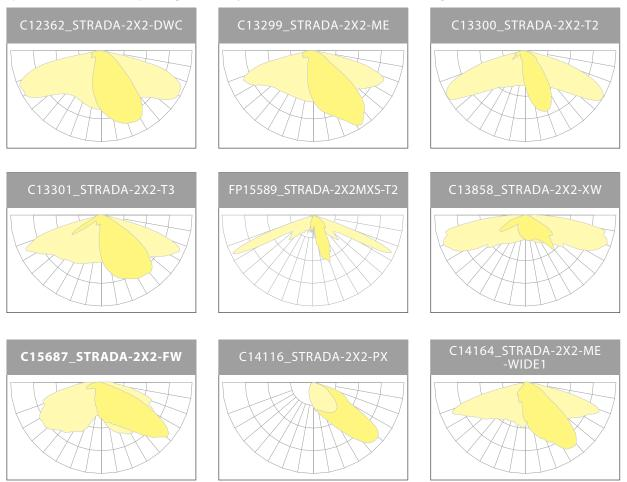
EL-SL68-Mini	EL-SL68-S	EL-SL68-M	EL-SL68-L
	No ar		
Model		EL-SL68-Mini(Mini version) EL-SL68-S(Small version) EL-SL68-M(Medium version) EL-SL68-L(Large version)	
Light source		Integral LED Module	
Power		30W/40W 50W/60W 80W/100W/120W 150W/180W/200W (Other power upon request) 1400-5500Lm(Mini version)	
		6500-7800Lm(Small version) 10000-16000Lm(Medium version) 19500-26000Lm(Large version)	
Luminaire efficacy		110-140lm/W	
ССТ		4000K (3000K/5000K/5700K upon request)	
CRI		> 70 > 80(upon request)	
Lifetime		100,000 hours at 25℃ ambient temperature	
Operating temperature range		-30 to 45℃	
Driver		Meanwell (Inventronics optional) Other brand of driver(upon request)	
Electrical		Class I or Class II Input voltage: 90-305VAC/50-60Hz,170-305VAC/5 10KV/20KV SPD Power automactically switch off when opening	50-60Hz
Dimming		Dali 1-10V PWM AstroDIM for autonomous dimming with five inde Smart control management system	ependent levels
Options		Photocell Surge protection device (up to 20KV) 0.5m External cable(Other length upon request) Smart control device Motion detection	
Materials		Housing: ADC12 die-cast aluminum Cover: Toughened Glass Screws: 304 stainless screws	
Color		Grey/Black/white	
Tightness level		lp66	
Impact Resistance		lk09	
Standards & Certifications		CE ENEC CB GS IEC ROHS LM80 LM79 TM21	

The ELUX series LED street light luminaire come with a robust optic compartment design, enable many different options of LED chipset and optic lens modules, which will help customers to always cope with the latest development of efficiency of led by using different type of led package, from 3030, 3535 to 5050.

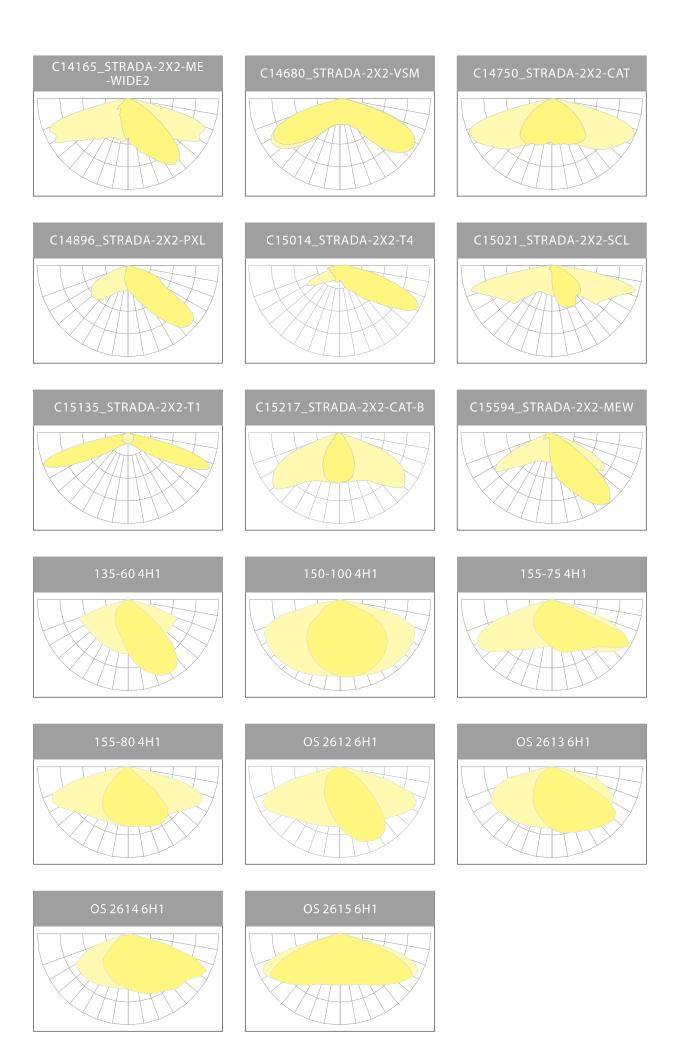
Option 1: with 3535 LED package, basically the ELUX could offer 6 standard light distribution curves as following



Option 2: with 5050 LED package, basically the ELUX could offer 26 standard light distribution curves as following

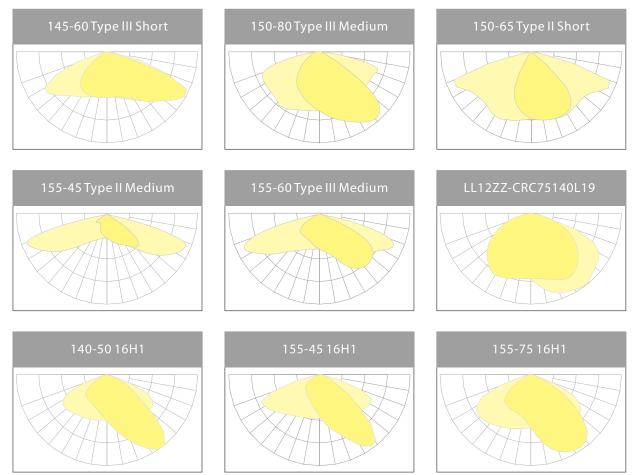






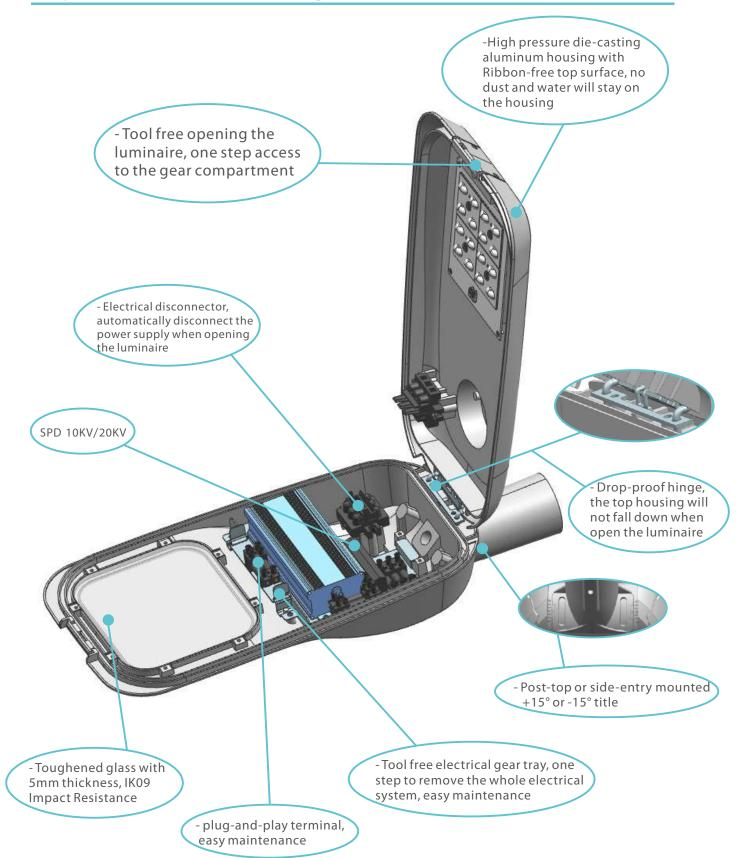


Option 3: with 3030 LED package, basically the ELUX could offer 9 standard light distribution curves as following

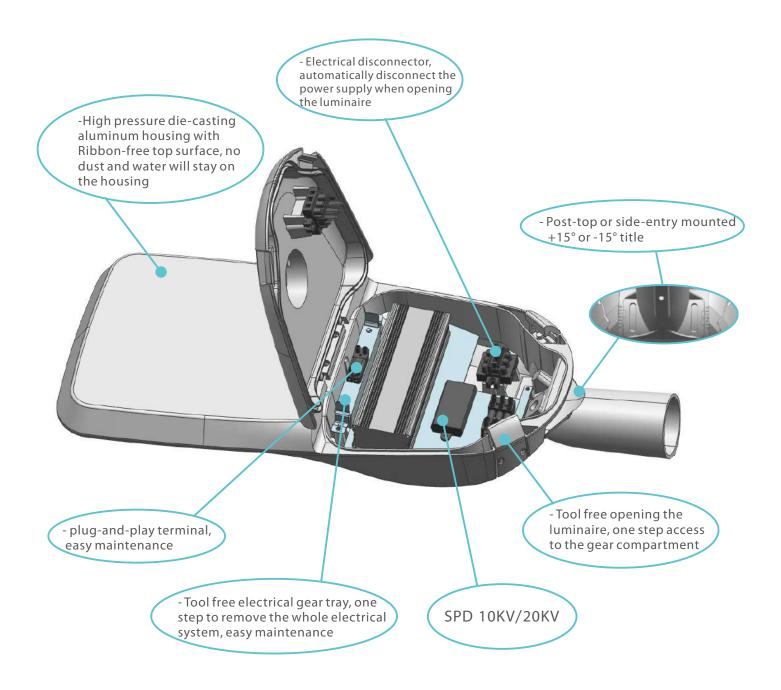




Unique features of Elux LED street light luminaire Mini version



Unique features of Elux LED street light luminaire Small/Medium/Large Version

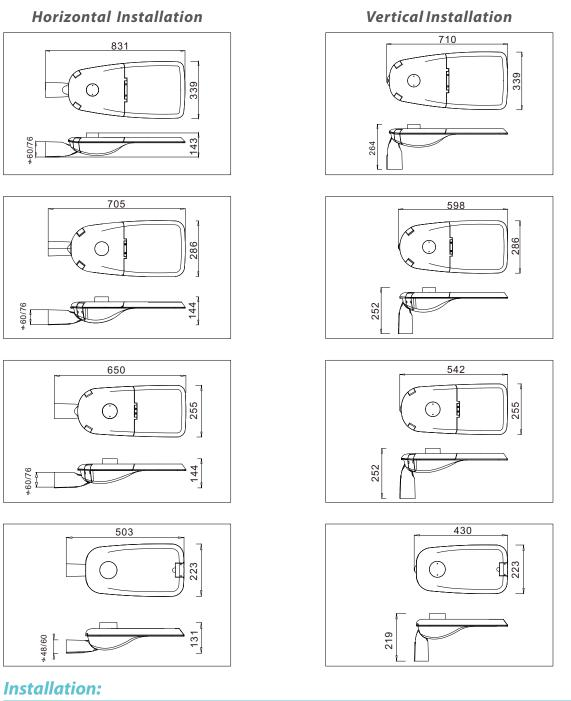




Pictures:



Product size:



- -The Elux luminaire can either be post-top or side-entry mounted.
- The Elux luminares are fitted with an adjustable inclination system to facilitate photometric adjustments on-site for optimal photometric performance.
- 3 installation pipe diameters are available, 48/60/76mm.
- Please look at the following information to finish installation.

